

# 2/2 Directional Valve, Size 3

Q<sub>max</sub> = 60 l/min, p<sub>max</sub> = 315 bar solenoid controlled, seated pilot, seated spool main stage Series SWS22..NDB ...-6

- With two-stage, solenoid controlled 2/2-way cartridge valve, series WS22 ...-10
- 'No flow' pilot stage
- · Bidirectional seat valve closure
- · All ports rated to 315 bar

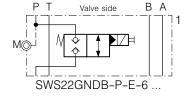
- Secondary pressure gauge connection M (G 1/4")
- · Corrosion protection: stacking body is zinc-phosphated
- With ISO 4401 / CETOP R35H size 3, NFPA D03, DIN 24 340 A6 interface

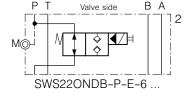
## 1 Description

Series SWS22 ...-6 stack valves are two-stage units, the pilot and main stages both being of seated design. They are equipped with the 2/2 solenoid cartridge valve type WS22G...-10 or WS22O...-10. The valve design features

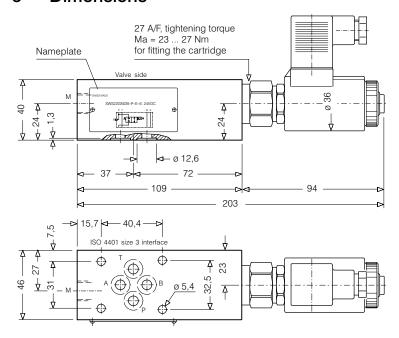
screw-in cartridges, thus ensuring straightforward, very user-friendly maintenance. Sealing at the manifold-side ('bottom') interface is by means of O-rings that are fitted in counterbores in the stacking body.

# 2 Symbols





#### 3 Dimensions



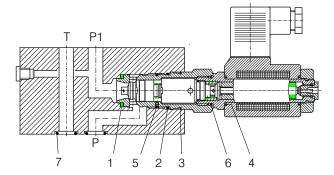
Reference: 400-P-230501-EN-01

Issue: 11.2020 1/2



#### 4 Schematic section

showing the relevant ports Ex. SWS22GNDB-P-E-6 ...



Seal kit no. DS-312, comprising:


Itm.	Qty.	Description	Size
1	1	Seal ring	Ø 22,1 / 16,5 x 2,5
2	1	O-ring	Ø 21,00 x 2,00 N75
3	1	O-ring no. 020	Ø 21,95 x 1,78 N90
4	2	O-ring	Ø 16,00 x 2,00 Viton
5	1	Retaining O-ring	Ø 18,00 x 1,00 N90
6	4	O-ring no. 012	Ø 9,25 x 1,78 N90

#### 5 Installation and maintenance

All installation and maintenance must be carried out with care, and by qualified personnel only. At installation, make sure that the valve interface aligns with the interface of the mating surface and do not confuse the directional valve ('top') and manifold ('bottom') faces of the valve. When

changing seals, the new seals should be thoroughly oiled or greased before they are fitted. When fitting the cartridge, ensure that the seals are oiled or greased and use the specified tightening torque.

# 6 Ordering code



### 7 Related data sheets

Old no.	New no.	
i - 00	400-P-010101-E	Table of interface equivalents
i - 31	400-P-030501-E	DIN 24 340 size A6 interface
W - 6.150	400-P-131100-E	2/2 Solenoid Cartridge Valve WS2210
G-40	400-P-805901-E	Seal Plate DB-6

#### info.ch@bucherhydraulics.com

www.bucherhydraulics.com

© 2020 by Bucher Hydraulics AG Frutigen, CH-3714 Frutigen All rights reserved.

Data is provided for the purpose of product description only, and must not be construed as warranted characteristics in the legal sense. The information does not relieve users from the duty of conducting their own evaluations and tests. Because the products are subject to continual improvement, we reserve the right to amend the product specifications contained in this catalogue.

Classification: 450-..