

Pressure-Relief or Sequence Cartridge Valve, Size 10

Q_{max} = 140 l/min, p_{max} = 450 bar Direct acting, positive seat design Series DDPB-3D...



- Positive seat design gives near zero-leakage closure of ports A and B
- Good override characteristics due to dynamic poppet stroke assistance
- External drain valve setting unaffected by pressure variations in B
- Pressures to 450 bar, all ports (A, B and Y, see model code key)
- Ideal for sequence, back-pressure and anti-shock service (fast and stable response)
- Available as cartridge or in DD-12 line mounting body
- Also available in ISO / CETOP 05 stack-mounting body (315 bar max.)

1. Description

Series DDPB-3D-10 ... cartridges are direct acting pressure relief valves. Their positive seat design ensures virtually zero leakage, and they are designed to fit BUCHER cavity type DD. The spring chamber is externally drained via port Y, therefore back pressure applied to port B does not influence the valve relief setting (See also internally drained model DDPB-1C-10 ...). Thoroughly oil or grease

external seals before fitting the cartridge in a DD cavity. The cartridge can be tightened with a 27 A/F OE spanner (note the recommended tightening torque). Form tools are available for sale or hire, should customers wish to machine their own cavities (see data sheet i–32). For line– and manifold–mounting body, type DD–12 see related data sheet.

2. Symbols



3. Characteristics

Туре		pressure relief cartridge valve
Design		direct acting, positive seat (poppet)
Mounting method		screw-in cartridge
Size		10 mm nominal size, BUCHER cavity DD
Mass	kg	0,35
Mounting attitude		unrestricted
Flow direction		A = pressure inlet, B = pressure outlet
Operating pressure	bar	450 max. in A, B and Y
Adjustment ranges,	bar	pressure range P = 350 450
see performance curves		pressure range O = 300 400
		pressure range N = 180 350
		pressure range M = 80 240
		pressure range L = 10 100
Flow rate Q max.	l/min	140, see performance limits
Fluids		Hydraulic oils HL and HLP to DIN 51 524
		other fluids - contact BUCHER
Fluid temperature range	°C	-25 +80
Viscosity range	cSt	10 650 mm ² /s, recommended 15 250 mm ² /s
Minimum fluid cleanliness		20/18/15 to ISO 4406 : 1999

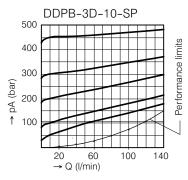
Reference: 400-P-270201-EN-01

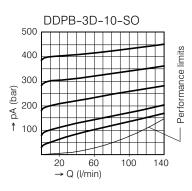
Issue: 09.2021 1/4

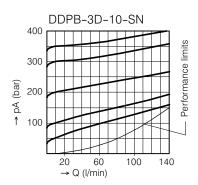


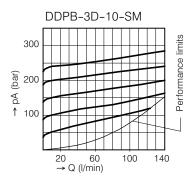
4. Performance characteristics

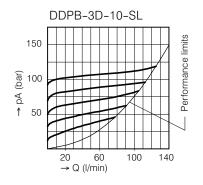
Oil viscosity 33 cSt

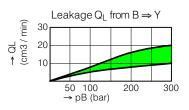




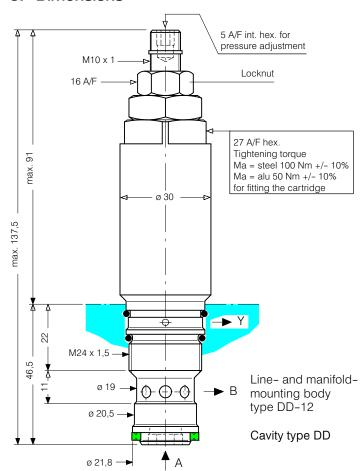






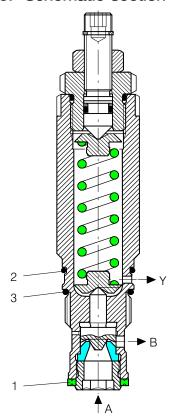


5. Dimensions





6. Schematic section



Seal kit no. DS-207-N, comprising:

Itm.	Qty.	Description	Dimension
1	1	Sealing ring	Ø 22,1 / 16,1 x 2,5
2	1	O-ring no. 020	Ø 21,95 x 1,78 N90
3	1	O-ring	Ø 21,00 x 2,00 N70

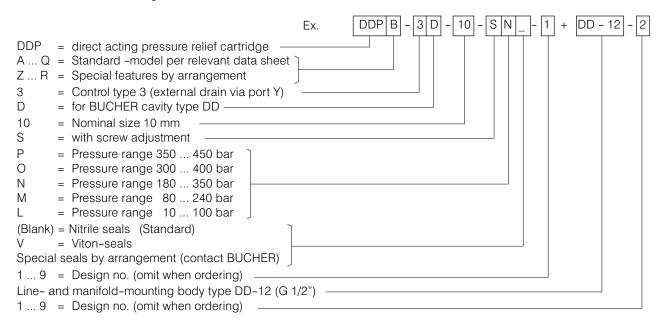


7. Installation and servicing

All installation and servicing must be carried out with care, and by qualified personnel only. When changing seals, the new seals must be thoroughly oiled or greased before they

are fitted. Use the correct tightening torque when fitting the threaded bush.

8. Model code key



9. Related data sheets

Old no.	New no.	
i-32.00	400-P-040011-EN	The Form Tools hire programme
i-45.20	400-P-060121-EN	BUCHER cavity type DD
D-3.31	400-P-270101-EN	Pressure relief cartridge valve, series DDPB-1C
G-24.21	400-P-740111-EN	Line- and manifold mounting body type DDY-12 (G 1/2")

info.ch@bucherhydraulics.com

www.bucherhydraulics.com

© 2020 by Bucher Hydraulics AG Frutigen, CH-3714 Frutigen All rights reserved.

Data is provided for the purpose of product description only, and must not be construed as warranted characteristics in the legal sense. The information does not relieve users from the duty of conducting their own evaluations and tests. Because the products are subject to continual improvement, we reserve the right to amend the product specifications contained in this catalogue.

Classification: 450310.305.320.355